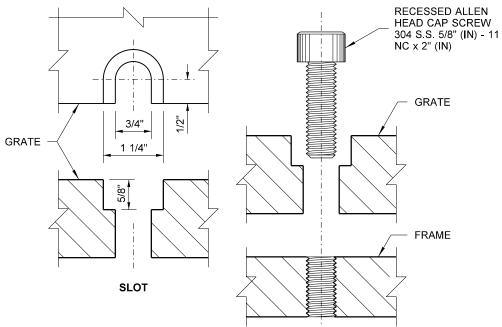
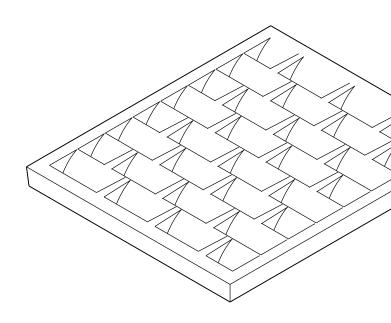
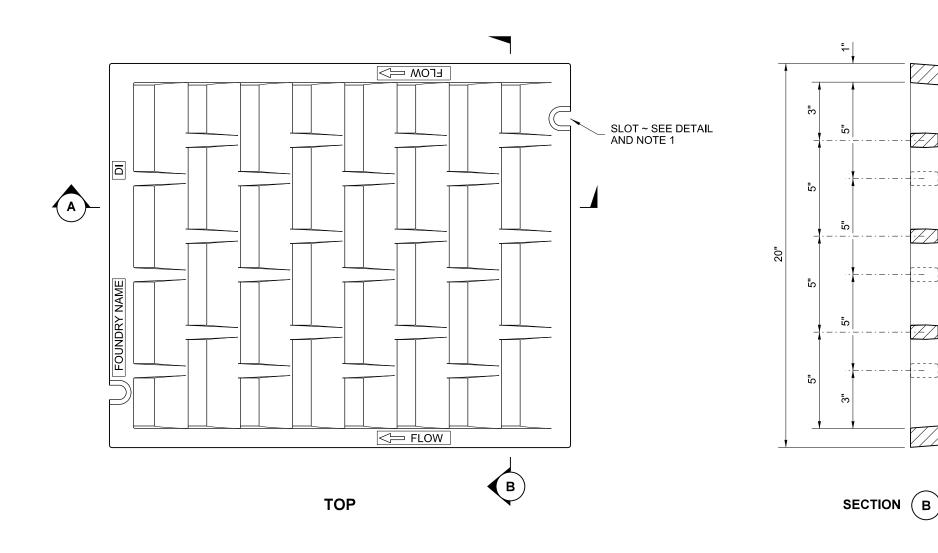
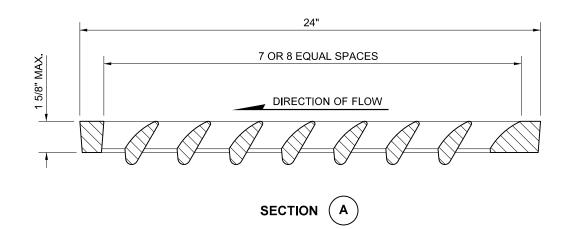
## NOTES











DRAWN BY: FERN LIDDELL

ISOMETRIC

1. Bolt-down capability is required on all frames, grates, and covers, unless specified otherwise in the Contract. Provide 2 holes in the frame that are vertically aligned with the grate or cover slots. The frame shall accept the 304 Stainless Steel (S.S.) 5/8" (in) - 11 NC × 2" (in) allen head cap screw by being tapped, or other approved mechanism. Location of bolt-down holes varies by manufacturer.

2. Refer to **Standard Specification Section 9-05.15** and **9-05.15(2)** for additional requirements.

3. For frame details, see Standard Plan B-30.10.

HOLE

**BOLT-DOWN DETAILS** SEE NOTE 1



## RECTANGULAR **VANED GRATE**

STANDARD PLAN B-30.30-03

SHEET 1 OF 1 SHEET

APPROVED FOR PUBLICATION



STATE DESIGN ENGINEER

Washington State Department of Transportation